

## The gold standard in medical imaging

000000



# for Medical Imaging SERIES

Visual

Point

Mode







Human Presence

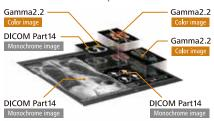
### 6 Megapixel 30" Color Monitor

#### 6MP for multi modality diagnosis

Providing optimal functions for diagnostic viewing, CL-S600 with seamless and wide screen improves your workflow efficiency while ensuring space and energy saving.

#### Dynamic gamma

Color images automatically recognized to provide optimized contrast, brightness and gamma. No user interventions is required.



#### Improved visibility

The Turbo Luminance function can boost the brightness and contrast to maximum for 30s to magnify identifiable grayscale gradations, contributing to finding out low contrast lesions.



#### Focus on details

Using Visual Point Mode, you can focus on the detail where you want to see. It can also be used in combination with the Turbo Luminance funcition.





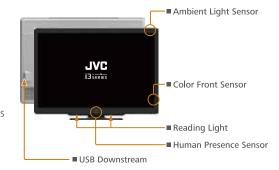




Visual Point Mode with 4 options of area shape

#### Advanced features

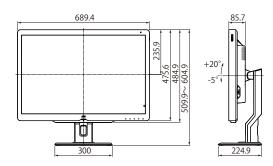
- · Reading Light
- LED Indicator / Front Buttons
- Built-in Sensor
- Space Saving
- Wire Management / DisplayPort Daisy Chains
- DICOM Conformance Check



#### Specifications

• Specifications		
Model Name		CL-S600
LCD Panel	Technology	30" color TFT IPS technology
	Display Area	645.5 mm x 409.34 mm
	Pixel Pitch	0.197 mm × 0.197 mm
	Maximum Luminance	1300 cd/m² (typ.) 600 cd/m² (calibrated)
	Contrast Ratio	2000 : 1 (typ.)
	Viewing Angle	178° vertical and horizontal
Visual Performance	Native Resolution	3280 x 2080
	Display Colors	16.77 million colors 1.07 billion colors with DisplayPort and 10-bit viewer
Interface	Input Signal	DisplayPort (DisplayPort 1.4a compliant) x 2
	Output Signal	DisplayPort (DisplayPort 1.4a compliant) x 1
	Plug and Play	DDC2B compliant
Input Power Supply		100 V - 240 V 50 / 60 Hz
Features	<b>Calibration Control</b>	Luminance, Gamma, Color temperature Capable of storing 3 sets of LUT (Optional Calibration Kit is required)
	OSD Information Display	Model name, Serial No., Total operating time, Calibration settings (Operating time since last calibration, Luminance, Gamma), Current luminance, Color temperature and Ambient light, DICOM conformance
	USB Hub	USB Rev.2 compliant, Self-powered USB upstream connector (×1), USB downstream connector (×3)
	Other Features	Uniformity Equalizer, LED indicator, Reading Light, Advanced power management, Human Presence Sensor, Multiple LUT, Dynamic Gamma, Visual Point Mode, Turbo Luminance, Auto Text Mode, Luminance stabilization, Self DICOM check, Self-calibration
Approvals		ANSI/AAMI ES60601-1 (2005) + A1 (2012), CAN/CSA-C22.2 No. 60601-1 (2014), CE (EN60601-1, EN60601-1-2), FCC Part15 subpart B Class B, ICES-003-B, VCCI-B, RCM, J-Moss, RoHS, EAC
Physical Characteristics	Dimensions (W × H × D)	With stand : 689.4 mm x 509.9(604.9) mm x 224.9 mm Without stand : 689.4 mm x 475.6(484.9) mm x 85.7 mm
	Weight	approx. 15.1kg
	Tilt Stand	Tilt, Swivel
	Mount	VESA standard (100 mm × 100 mm)
Accessories		Power cord, DisplayPort cable, USB cable, Operation manual, Installation manual, Software (QA Medivisor Agent LE)

#### Dimmensions (mm)



#### Options

#### Calibration Kit CAL-016

- QA and calibration software [QA Medivisor Agent]
- Calibration sensor



• "JVC" is a brand of medical and industrial monitors manufactured and sold by JVCKENWOOD Corporation. • Company names and product names are the registered trademarks of the respective companies. • Product specifications and appearance are subject to change without notice. • Colors in photographs may differ from actual colors due to the printing process. • Images on screens are simulated.



Please read the user's manual for safe and proper use.

•Do not expose the product to dust, moisture, steam, or oily smoke. It could cause fire, electric shock, or a failure.

Healthcare Business Division JVCKENWOOD Corporation

3-12, Moriya-cho, Kanagawa-ku, Yokohama-shi, Kanagawa, 221-0022, JAPAN

TEL: +81-45-450-1908 FAX: +81-45-450-1926 E mail: medical-display.j@jvckenwood.com

JVC Healthcare Website: http://healthcare.jvc.com/

Please contact our distributor below with inquiries and orders.